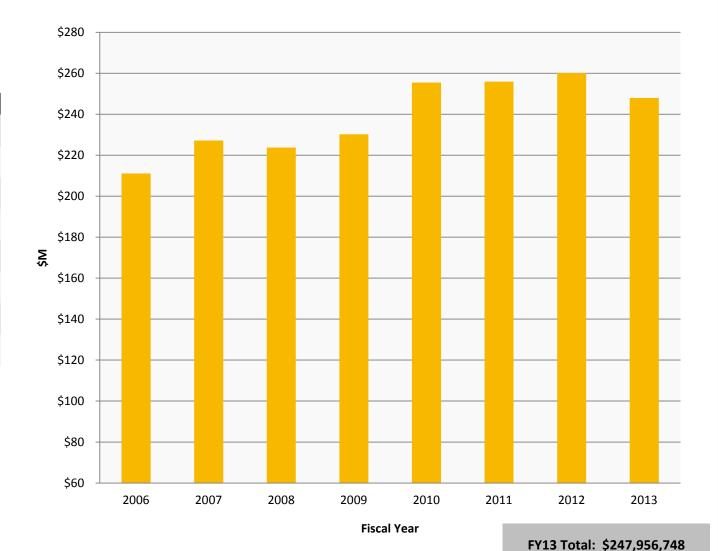


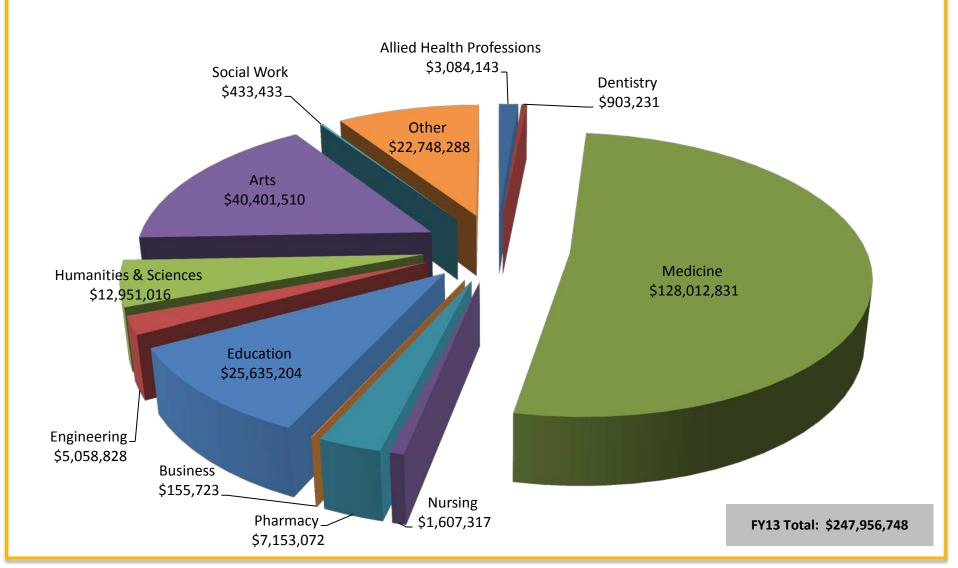
VCU Sponsored Awards Portfolio FY 2013

VCU Sponsored Program Awards

FY	Spons. Progs.
2006	\$ 211,119,180
2007	\$ 227,153,887
2008	\$ 223,789,733
2009	\$ 230,232,223
2010	\$ 255,461,169
2011	\$ 255,927,083
2012	\$ 260,172,801
2013	\$ 247,956,748



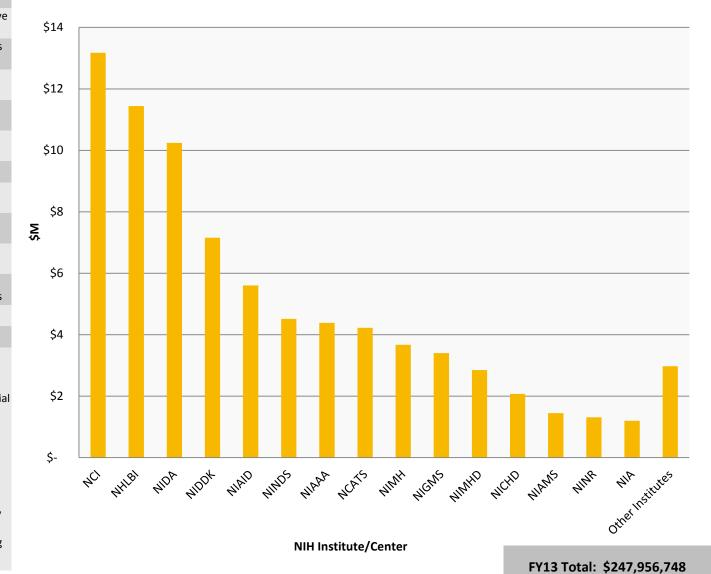
FY13 Sponsored Programs Awards by School



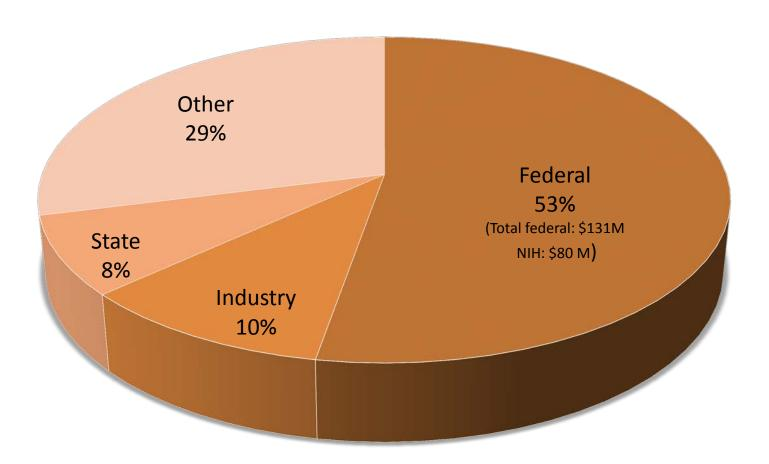
Abbrev.	Institute
NCI	Nat'l Cancer Inst.
NHLBI	Nat'l Heart, Lung, & Blood Inst.
NIDA	Nat'l Inst. on Drug Abuse
NIDDK	Nat'l Inst. of Diabetes & Digestiv and Kidney Diseases
NIAID	Nat'l Inst. of Allergy & Infectious Diseases
NINDS	Nat'l Inst. of Neurological Disorders & Stroke
NIAAA	Nat'l Inst. on Alcohol Abuse & Alcoholism
NCATS	Nat'l Center for Advancing Translational Sciences
NIMH	Nat'l Inst. of Mental Health
NIGMS	Nat'l Inst. of General Medical Sciences
NIMHD	Nat'l Inst. on Minority Health & Health Disparities
NICHD	Nat'l Inst. of Child Health & Human Development
NIAMS	Nat'l Inst. of Arthritis & Musculoskeletal & Skin Diseases
NINR	Nat'l Inst. of Nursing Research
NIA	Nat'l Inst. on Aging
Other	Nat'l Eye Institute Nat'l Inst. of Environmental Health Sciences Nat'l Inst. of Dental & Craniofaci Research Nat'l Inst. on Deafness & Other Communication Disorders Nat'l Library of Medicine National Center for Research Resources Nat'l Inst. of Health Nat'l Center for Complementary & Alternative Medicine Nat'l Inst. of Biomedical Imaging & Bioengineering

FY13 NIH Portfolio

NIH Awards: \$79,665,014

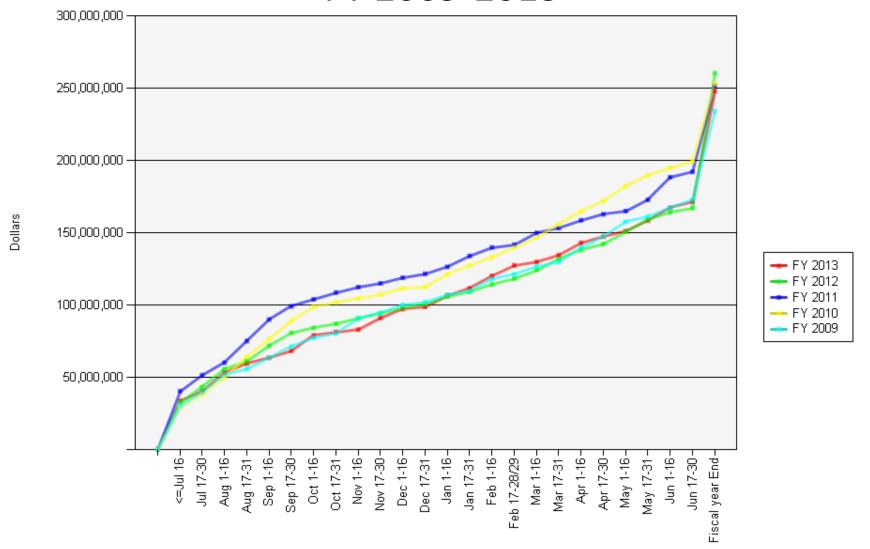


FY13 Sponsored Programs Awards by Source



FY13 Total: \$247,956,748

VCU Annual Awards Trajectory FY 2009-2013



FY13 Total: \$247,956,748