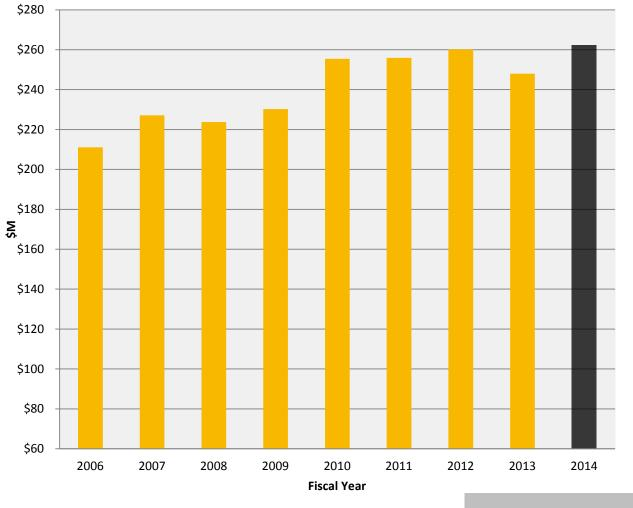


VIRGINIA COMMONWEALTH UNIVERSIT

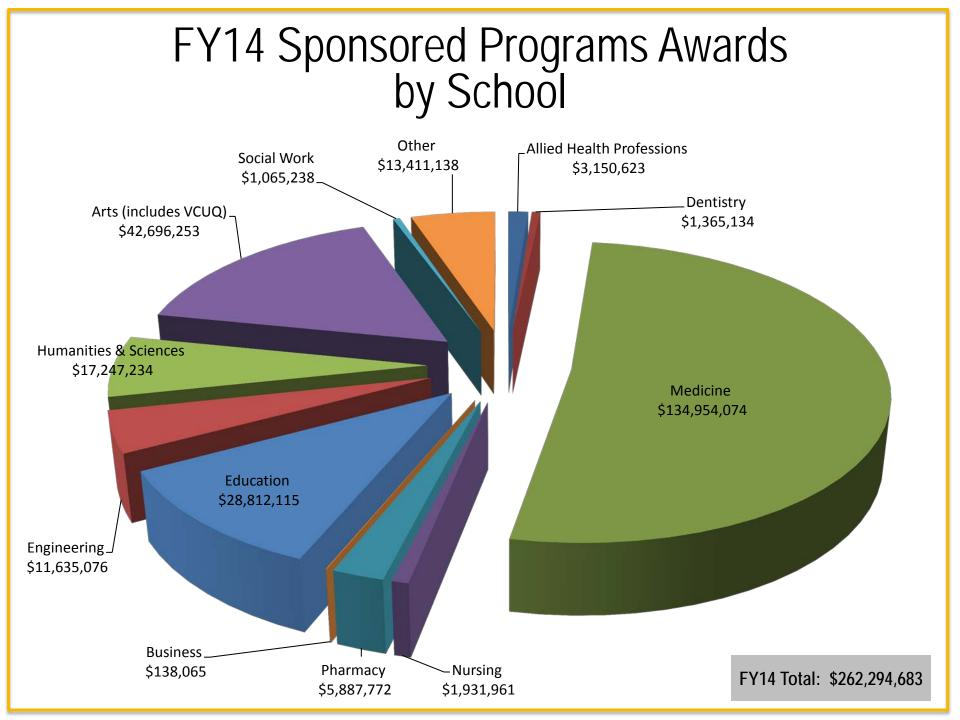
VCU Sponsored Awards Portfolio FY 2014 Office of Research and Innovation

VCU Sponsored Program Awards

FY	Spons. Progs.	
2006	\$	211,119,180
2007	\$	227,153,887
2008	\$	223,789,733
2009	\$	230,232,223
2010	\$	255,461,169
2011	\$	255,927,083
2012	\$	260,172,801
2013	\$	247,956,748
2014	\$	262,294,683

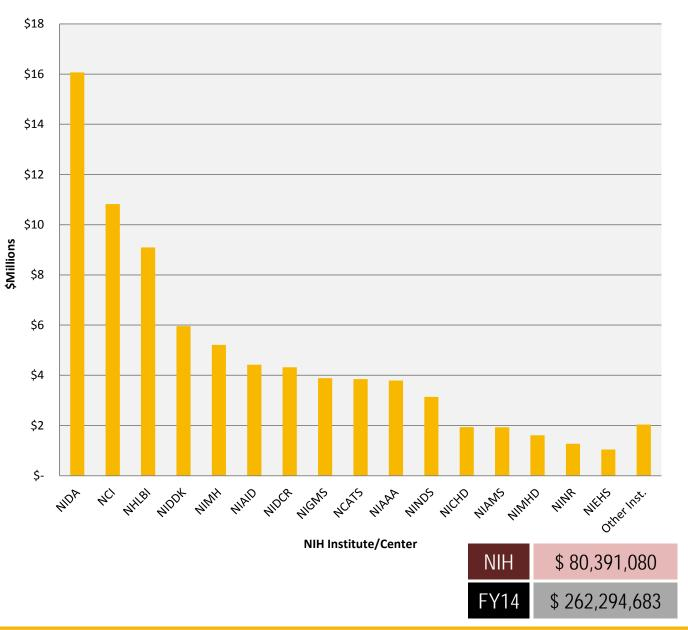


FY14 Total: \$262,294,683

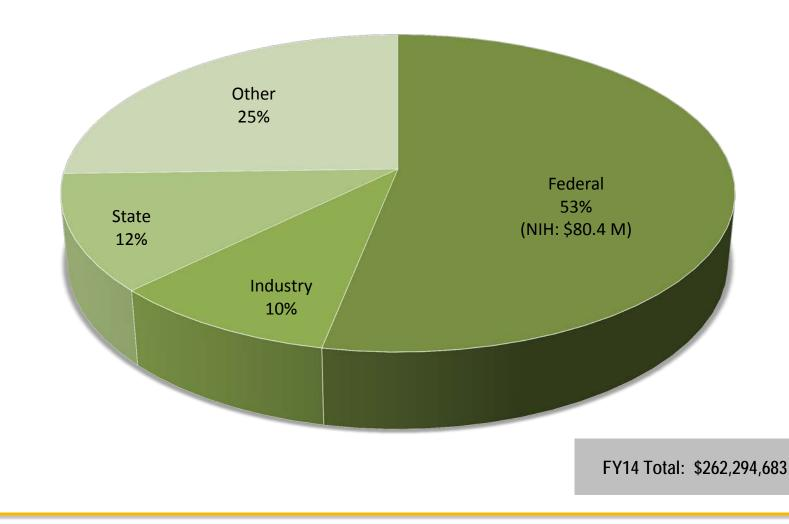


· · · · ·	
Institute	
Nat'l Inst. on Drug Abuse	
Nat'l Cancer Inst.	
Nat'l Heart, Lung, & Blood Inst.	
Nat'l Inst. of Diabetes & Digestive and Kidney Diseases	
Nat'l Inst. of Mental Health	
Nat'l Inst. of Allergy & Infectious Diseases	
Nat'l Inst. of Dental & Craniofacial Research	
Nat'l Inst. of General Medical Sciences	
Nat'l Center for Advancing Translational Sciences	
Nat'l Inst. on Alcohol Abuse & Alcoholism	
Nat'l Inst. of Neurological Disorders & Stroke	
Nat'l Inst. of Child Health & Human Development	
Nat'l Inst. of Arthritis & Musculoskeletal & Skin Diseases	
Nat'l Inst. on Minority Health & Health Disparities	
Nat'l Inst. of Nursing Research	
Nat'l Inst. of Environmental Health Sciences	
Nat'l Inst. on Aging Nat'l Inst. on Deafness & Other Communication Disorders Nat'l Eye Institute National Center for Research Resources Nat'l Library of Medicine Nat'l Inst. of Health Nat'l Center for Complementary & Alternative Medicine Nat'l Inst. of Biomedical Imaging & Bioengineering	

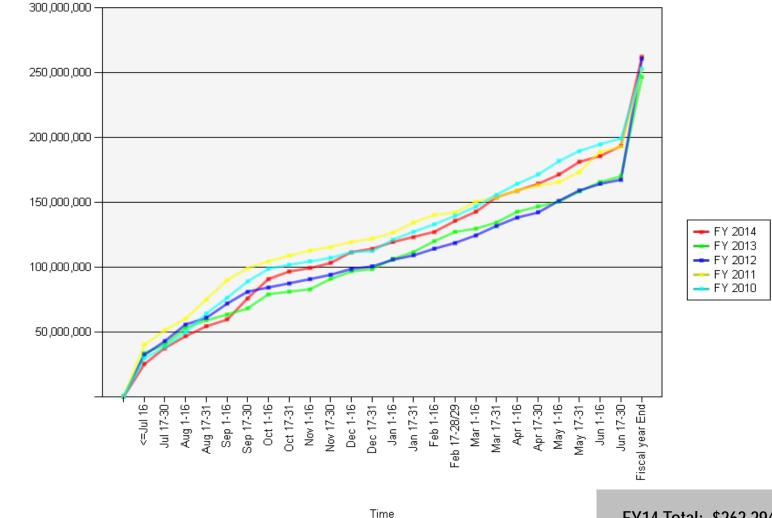
FY14 NIH Portfolio



FY14 Sponsored Programs Awards by Source



VCU Annual Awards Trajectory FY 2010-2014



Dollars

FY14 Total: \$262,294,683